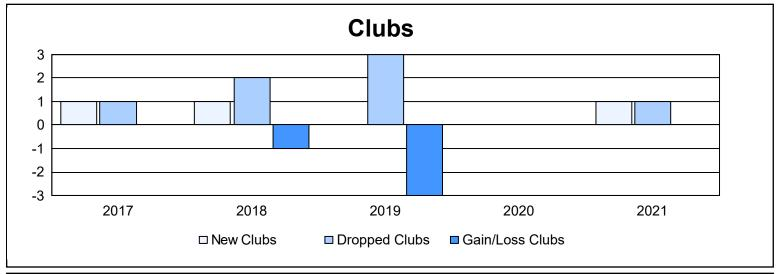
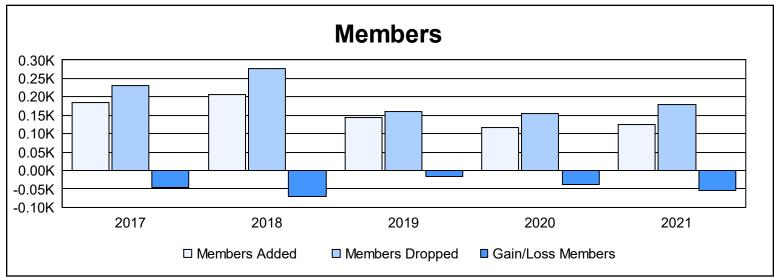
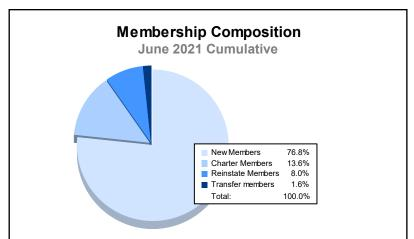
District 4 C2

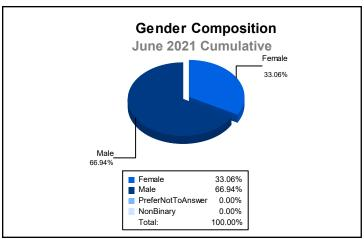
As of June 2021 Cumulative

Year	New Clubs	Dropped Clubs	Gain/ Loss Clubs	New Members	Charter Members	Reinstate Members	Transfer Members	Total Member Added	Total Members Dropped	Gain/ Loss Members
2016-2017	1	1	0	122	39	15	8	184	231	-47
2017-2018	1	2	-1	152	31	15	7	205	276	-71
2018-2019	0	3	-3	127	0	10	7	144	161	-17
2019-2020	0	0	0	107	0	8	3	118	155	-37
2020-2021	1	1	0	96	17	10	2	125	178	-53
Average	1	1	-1	121	17	12	5	155	200	-45









MBR0065 Page 2 of 2 9/7/2021 2:59:06AM